



Quarter 2 Performance Report 2021/22

Individuals Overview and Scrutiny Sub-Committee

5th January 2022



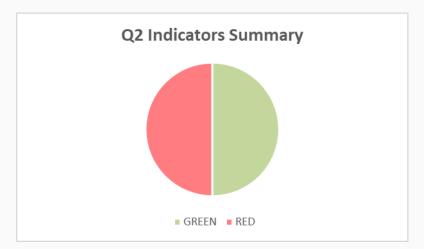
About the Individuals Overview & Scrutiny Sub-Committee Performance Report

- Overview of the Council's performance against the indicators selected by the Individuals Overview and Scrutiny Sub-Committee
- The report identifies where the Council is performing well (Green), within target tolerance (Amber) and not so well (Red).
- Where the RAG rating is 'Red', 'Corrective Action' is included in the presentation. This highlights what action the Council will take to improve performance.



OVERVIEW OF INDIVIDUALS INDICATORS

- 2 Performance Indicators are currently reported to the Individuals Overview & Scrutiny Sub-Committee, with a third in development for reporting from Q3.
- Q2 performance figures are available for both indicators.



Of the two indicators:

1 (50%) has a status of Green (on target) and 1 (50%) has a status of Red (off target)



Quarter 2 Performance

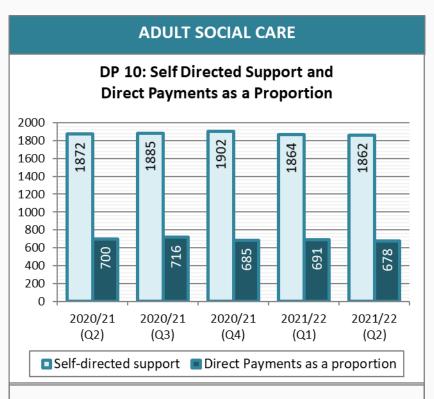
Indicator and Description	Value	Tolerance	2020/21 Outturn	2021/22 Annual Target	2021/22 Q2 Performance	Short Term DOT against Q1 2021/22		Long Term DOT against Q2 2020/21	
% of service users receiving direct payments	Bigger is better	10%	34.7%	35.0%	GREEN 35.1%	¥	35.5%	^	34.8%
Rate of permanent admissions to residential and nursing care homes per 100,000 population (aged 65+)	Smaller is better	10%	587.3	600	RED 352.6	¥	154.8	¥	154.1



Positive Performance

- Improvement in the percentage of people receiving a Direct Payment when compared to 2020/21
- Better than the latest available London average (2020/21) of 24.4%

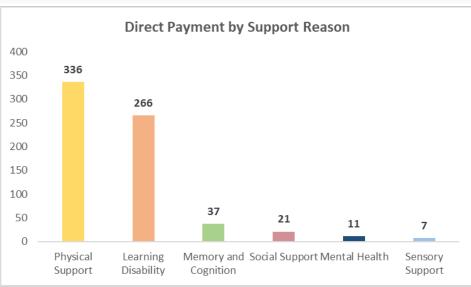


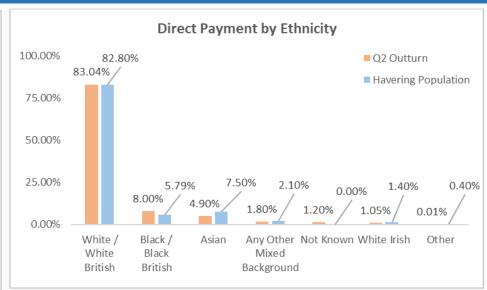


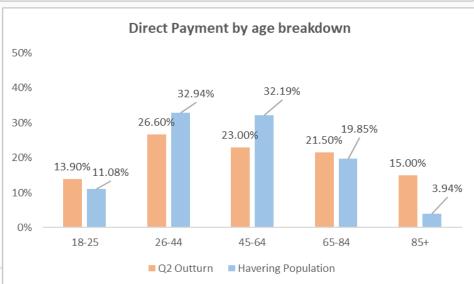
At the end of Q2, there were 1,862 service users receiving self directed support, compared to 1,872 at the same stage last year There was a slight decrease in the service users in receipt of direct payments from September 2020 compared to September 2021 (700 in September 2020) compared to 678 in September

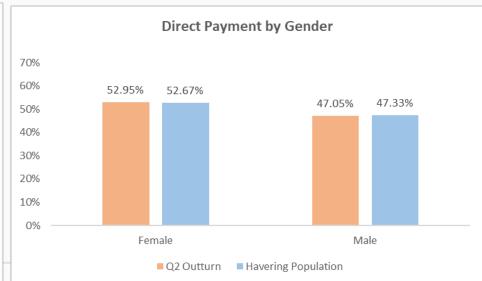
Demographic breakdown of direct payments













Areas for Improvement

- Off target for Adults aged 65+ permanently admitted to residential or nursing care. This is due to:
 - Admissions are being driven significantly via hospital discharge (62.8% of those admitted were via hospital teams this quarter, compared with 35.8% pre-pandemic) as a result of increased hospital admissions in BHRUT.
 - Community pressures are also arising as a result of the pandemic, e.g. carer breakdown and increasing complexity of client needs not addressed due to activities and community support systems being unavailable.

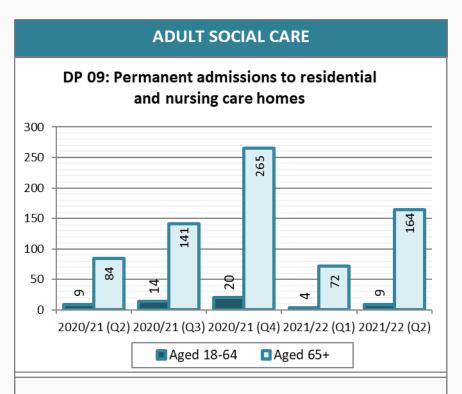


Areas for Improvement (contd.)

Action being taken to mitigate the financial risk associated with increasing numbers of permanent admissions includes:

- Close working with BHRUT to ensure that the Trusted Assessor and Discharge to Assess pathways (brought in to support the pandemic), are being used appropriately, and challenging discharges where appropriate;
- Actively reviewing placements with clients and providers to ensure that only individuals who need to remain in long term care home placements do, and that these are brought down to the LA's rates wherever possible (on-going application of Better Living principles generally, and targeted review of high cost care packages);
- Working closely with the Trust to monitor and mitigate winter pressures as far as possible and avoid any unnecessary discharges into care home settings.

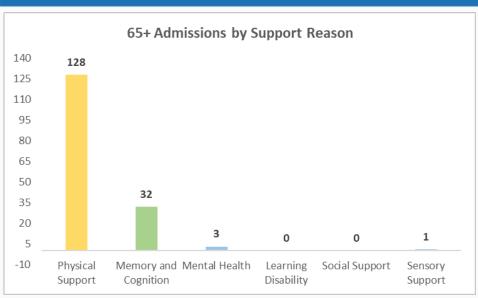


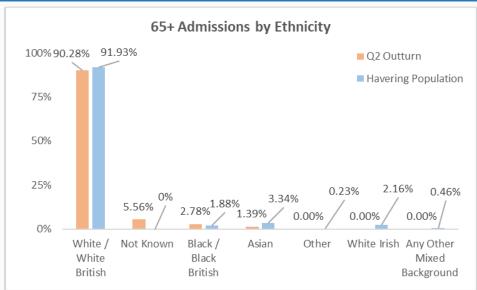


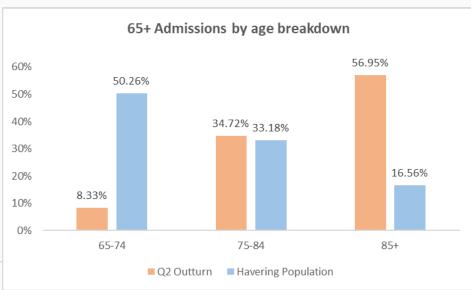
By the end of Q2, there had been 9 adults aged 18-64 in council-supported permanent admissions to residential and nursing care and this is the same as Q2 in 2020/21. There have been 164 adults aged over 65 in council-supported permanent admissions, whereas for the same period in 2020/21 there had been 84.

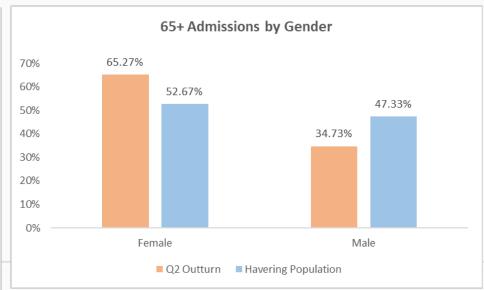
Demographic breakdown of 65+ admissions













Any questions?

